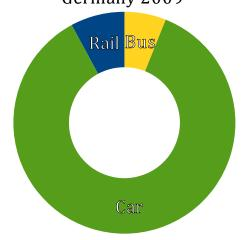
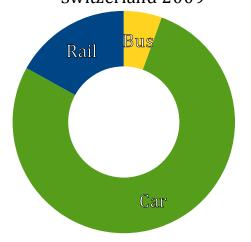
## Interpreting Circle Graphs (H)

Answer the questions about the circle graph.

Inland Passenger Transport Germany 2009



Inland Passenger Transport Switzerland 2009



Source of data: http://stats.oecd.org

What is the most popular transport vehicle in each country?

Which transport vehicle is used about the same in both countries?

In which country would you be more likely to be a passenger on a train?

Sketch a graph that you think would show inland passenger transport for your country.

Why do you think there is more rail usage in Switzerland than in Germany?

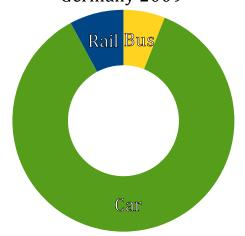
Why is there empty space in the middle of both graphs?

## Math-Drills.Com

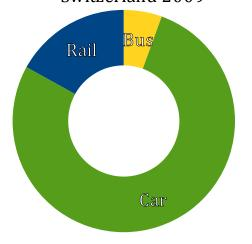
## Interpreting Circle Graphs (H) Answers

Answer the questions about the circle graph.

Inland Passenger Transport Germany 2009



Inland Passenger Transport Switzerland 2009



Source of data: http://stats.oecd.org

What is the most popular transport vehicle in each country? Car is the most popular in both.

Which transport vehicle is used about the same in both countries?

Bus

In which country would you be more likely to be a passenger on a train?

Switzerland

Sketch a graph that you think would show inland passenger transport for your country.

Various answers.

Why do you think there is more rail usage in Switzerland than in Germany?

Various answers. Cheaper rates, better system, fewer roads.

Why is there empty space in the middle of both graphs?

This is not a traditional circle graph. Some call it a donut graph. It still shows parts of a whole like a normal circle graph would.

Math-Drills.Com