Counting Christmas Objects (A)

Name: _____ Date: ____

Count how many objects there are in each group.

1. There are _____ Christmas trees in the group below.



2. There are _____ presents in the group below.



3. There are _____ bows in the group below.



4. There are _____ baubles in the group below.



Counting Christmas Objects (A) Answers

Name: Date: ____

Count how many objects there are in each group.

1. There are <u>12</u> Christmas trees in the group below.



2. There are _____10__ presents in the group below.



3. There are <u>15</u> bows in the group below.



4. There are 8 baubles in the group below.



Counting Christmas Objects (B)

Name:	Date:
i tallici	Date.

Count how many objects there are in each group.

1. There are _____ Christmas trees in the group below.



2. There are _____ bows in the group below.



3. There are _____ baubles in the group below.





Counting Christmas Objects (B) Answers

Name: Date: ____

Count how many objects there are in each group.

1. There are <u>12</u> Christmas trees in the group below.



2. There are <u>12</u> bows in the group below.



3. There are ______ baubles in the group below.



4. There are <u>10</u> presents in the group below.



Counting Christmas Objects (C)


3.7	ъ.
Name:	Date:

Count how many objects there are in each group.

1. There are _____ baubles in the group below.



2. There are _____ Christmas trees in the group below.



3. There are _____ presents in the group below.



4. There are _____ bows in the group below.



Counting Christmas Objects (C) Answers


Name: Date: ____

Count how many objects there are in each group.

1. There are <u>6</u> baubles in the group below.



2. There are <u>20</u> Christmas trees in the group below.



3. There are <u>12</u> presents in the group below.



4. There are _____ bows in the group below.



Counting Christmas Objects (D)

Name: Date: ____

Count how many objects there are in each group.

1. There are _____ Christmas trees in the group below.



2. There are _____ bows in the group below.



3. There are _____ baubles in the group below.





Counting Christmas Objects (D) Answers

Name: Date: ____

Count how many objects there are in each group.

1. There are <u>12</u> Christmas trees in the group below.



2. There are _____ bows in the group below.



3. There are <u>8</u> baubles in the group below.



4. There are <u>15</u> presents in the group below.



Counting Christmas Objects (E)

Name:	Date:

Count how many objects there are in each group.

1. There are _____ Christmas trees in the group below.




2. There are _____ presents in the group below.



3. There are _____ baubles in the group below.



4. There are _____ bows in the group below.



Counting Christmas Objects (E) Answers

Name: Date: ____

Count how many objects there are in each group.

1. There are <u>6</u> Christmas trees in the group below.



2. There are <u>6</u> presents in the group below.



3. There are <u>20</u> baubles in the group below.



4. There are <u>20</u> bows in the group below.




Name:	Date:

Count how many objects there are in each group.

1. There are _____ bows in the group below.



2. There are _____ Christmas trees in the group below.



3. There are _____ presents in the group below.



4. There are _____ baubles in the group below.



Counting Christmas Objects (F) Answers

Name: Date: ____

Count how many objects there are in each group.

1. There are <u>8</u> bows in the group below.



2. There are <u>25</u> Christmas trees in the group below.



3. There are <u>12</u> presents in the group below.



4. There are <u>6</u> baubles in the group below.



Counting Christmas Objects (G)

Name:	Date:

Count how many objects there are in each group.

1. There are _____ baubles in the group below.



2. There are _____ bows in the group below.



3. There are _____ Christmas trees in the group below.





Counting Christmas Objects (G) Answers

Name:	Date:
· · · · · · · · · · · · · · · · · · ·	Batel

Count how many objects there are in each group.

1. There are <u>15</u> baubles in the group below.



2. There are <u>16</u> bows in the group below.



3. There are <u>4</u> Christmas trees in the group below.



4. There are <u>15</u> presents in the group below.



Counting	Christmas	Objects	(H)
----------	-----------	---------	-----


Name:	Date:

Count how many objects there are in each group.

1. There are _____ bows in the group below.



2. There are _____ Christmas trees in the group below.



3. There are _____ baubles in the group below.





Counting Christmas Objects (H) Answers


Name: Date: ____

Count how many objects there are in each group.

1. There are 9 bows in the group below.



2. There are <u>20</u> Christmas trees in the group below.



3. There are 8 baubles in the group below.



4. There are <u>10</u> presents in the group below.



Counting Christmas Objects (I)

Name:	Date:

Count how many objects there are in each group.

1. There are _____ bows in the group below.



2. There are _____ presents in the group below.



3. There are _____ Christmas trees in the group below.



4. There are _____ baubles in the group below.



Counting Christmas Objects (I) Answers

Name:	Date:

Count how many objects there are in each group.

1. There are <u>12</u> bows in the group below.



2. There are <u>12</u> presents in the group below.



3. There are <u>4</u> Christmas trees in the group below.



4. There are <u>25</u> baubles in the group below.



Counting C	hristmas:	Objects	; (J)
------------	-----------	---------	-------

Name:	Date:

Count how many objects there are in each group.

1. There are _____ bows in the group below.



2. There are _____ baubles in the group below.



3. There are _____ Christmas trees in the group below.





Counting Christmas Objects (J) Answers

Name: Date: ____

Count how many objects there are in each group.

1. There are <u>16</u> bows in the group below.



2. There are <u>10</u> baubles in the group below.



3. There are <u>10</u> Christmas trees in the group below.



