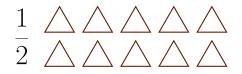
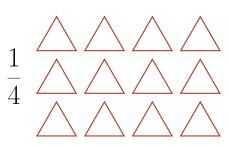
## Coloring Fractions (I)

Color each group of shapes to represent each fraction.


1.




2.




3.




4.



5.



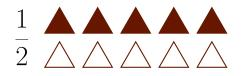
6.




## Coloring Fractions (I) Answers

Color each group of shapes to represent each fraction.


1.




2.




3.



4.



5.



6.

